

•WWW.CEMMSA.COM•

CATÁLOGODEPRODUCTO

Cinema

CONCEALMENT SYSTEMS

HC-37.53ED

Concealment system for video projectors by optical reflection mirrors

Cinema Mirror, is an optical-active set to be installed in false ceilings hiding the projection equipment and that has an opening and closing of the 335x335 mm hatch, allowing the projection of the image, thanks to its two mirrors, without causing any effect. trapeze. For this, the Cinema Mirror and the screen must be in the same plane or with a difference of 0 to 12 cm max. Now it is possible to control the opening and closing of the mirror separately, so system integrators can know where the device is. There are even more advantages, since the projector remains perfectly protected, against dust, dirt and possible theft; furthermore, the noise from the projector is not transmitted to the audience. We recommend projectors with a throw projection ratio greater than 1.5: 1.

CHARACTERISTICS

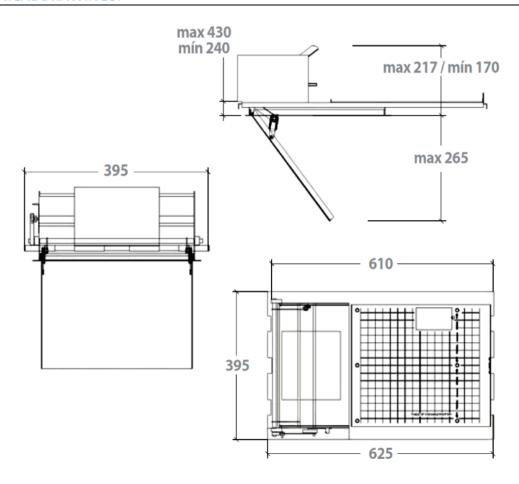
CHARACTERISTICS		
CLOSE SIZE	395 x 210* x 625 mm	
	* the total height depends on the passive mirror settting	
OPEN SIZE	395 x 475* x 625 mm	
	* the total height depens on active & passive mirror setting	
WEIGHT	8,3 Kg.	
PROJECTOR TRAY SIZE	390 x 360 mm + 110 mm L/R	
MIRRORS	Fix: 180 x 190 mm	
	Vertical Offset 35 mm	
	Tilt 40°/45°	
	Motorized: 300 x 300 mm	
	Tilt 50°/55°	
POWER SUPPLY	240 V A.C / 50Hz	
CONSUMPTION	10 W	
ON/OFF CONTROL	Twin Switch (not included)	
ON/OFF RUN TIME	30"	
NOISE	< 20 dB	
INCLUDED ACCESSORIES	RF Remote Control	
	Decorative bezel	
	Safety Mount	
OPTIONAL ACCESSORIES	HC635EC FINISH FRAME FALSE CEILING	
	TRIGGER-2 SMART CONTROL SYSTEM	





HC-37.53ED

TECHNICAL DRAWINGS:



OPTIONAL ACCESORIES:





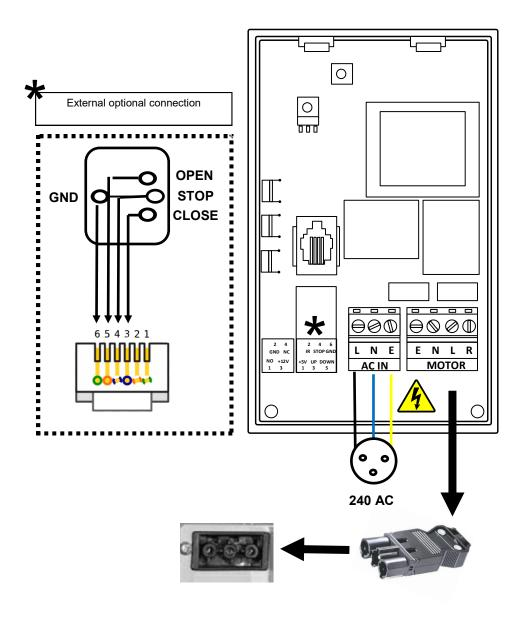
KIT Marco HC635EC





HC-37.53ED

ELECTRICAL CONNECTIONS:









VL-PRO ONE PROJECTORS LIFTS

The VL-ONE utilizes three-scissor design to provide lateral and front-to-back stability for the projector. It features a maximum 10 Kg lifting capacity with total extension of 80 cms for show and service to provide ease-of-access for projector maintenance. It requires only a minimal amount of overhead ceiling space for installation (less than 30 cm it depends on the projector size)

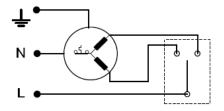
KEY FEATURES:

- Maximum lifting capacity up to 10 kg
- Maximum extension up to 80 cm.
- Can be installed in existing 60 cm x 60 cm ceiling grid.
- Optional ceiling closure panel available in white (VL-BOX01)
- Ceiling finish kit optional (VL-FRAME01).

TECHNICAL DETAILS:

MOTOR	Туре:	Tubular	DIMENSIONS	Width:	452 mm
	Model:	DM 35S-10		Height:	433,4 mm
	Motor Par:	10 Nm		Depht:	88 mm
	Speed RPM:	17 rpm		Prj., shelf:	398x398 mm
	Thermal protection:	140° C		Weight:	8,5 Kg
	Nº turns end of run:	40			
	Kind of protection:	IP44			
	Cable wires:	4			
LIFT	Max., travel:	80 cm	POWER SUPPLY	Power:	240 V AC—50 Hz
	Travel time:	20 sec	I OWER SOLITE	Consumption: 121 W max.	
	Continuous working tin	ne: 240 sec.			
	Allowed weight:	10 Kg			
	Noise level:	< 40 dB			
	End of run settings:	up and down			
INCLUDE	Remote control MRF-1RP4 Basic finished ceiling system		HOUSING	Material:	Iron alloy + Aluminium
ACCESSORIES			110031110	Color:	White RAL 9010
OPTIONAL	VL-FRAME01, advance ceiling closure kit.		ENVIRONMENT	Temperatur	e: -10° +50° Celsius
ACCESSORIES	S VL-BOX, Projector Closure			Humidity:	5% to 50% RH
	TRIGGER2, Smart contr	ol system			

ELECTRICAL DIAGRAM:



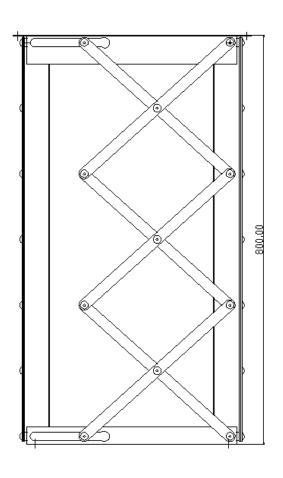


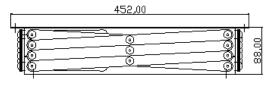


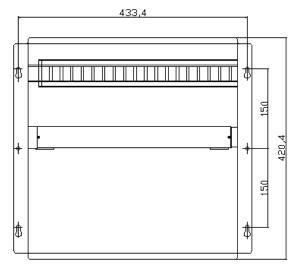


VL-PRO SERIES PROJECTORS LIFTS

TECHNICAL DRAWINGS:







OPTIONAL ACCESSORIES:



VL-FRAME02





VL-ONE PROJECTOR LIFTS

The VL-ONE has three-scissor design to provide lateral and front-to-back stability for the projector. It features a maximum 10 Kg lifting capacity with total extension of 80 cms for show and service to provide ease-of-access for projector maintenance. It requires only a minimal amount of overhead ceiling space for installation (less than 30 cm it depends on

CU	ARA	CT	ED	ICTI	CC
СП	ARF	\U I	EL	1311	C 3

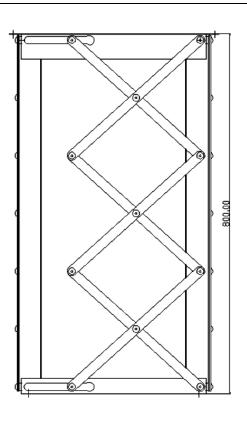
CLOSE SIZE	395 x 210* x 625 mm
OPEN SIZE	395 x 475* x 625 mm
	* the total height depens on active & passive mirror setting
WEIGHT	8,3 Kg.
PROJECTOR TRAY SIZE	390 x 360 mm +110 mm L/R
MIRRORS	Fix: 180 x 190 mm
	Vertical Offset 35 mm
	Tilt 40°/45°
	Motorized: 300 x 300 mm
POWER SUPPLY	240 V A.C / 50Hz
CONSUMPTION	10 W
ON/OFF CONTROL	Twin Switch (not included)
ON/OFF RUN TIME	30"
NOISE	< 20 dB
INCLUDED ACCESSORIES	RF Remote Control
	Decorative bezel
	Safety Mount
OPTIONAL ACCESSORIES	HC635EC FINISH FRAME FALSE CEILING

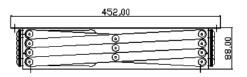


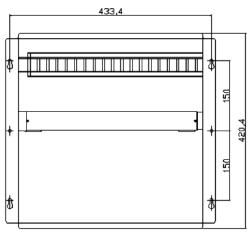


VL-ONE

TECHNICAL DRAWINGS








PESO NETO 8,500 Kg

OPIONAL ACCESSORIES





VL-FRAME01

VL-BOX01

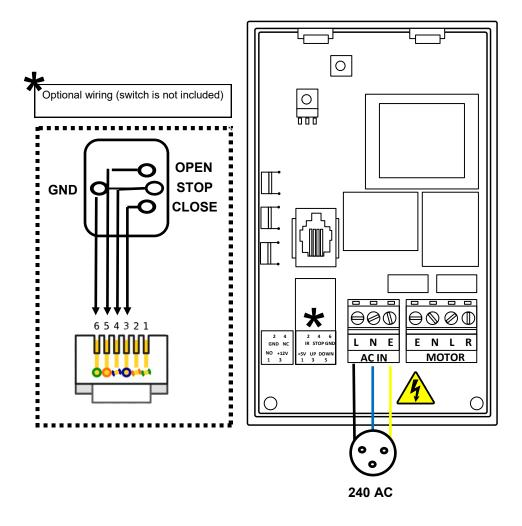






VL-ONE

ELECTRICAL SCHEME





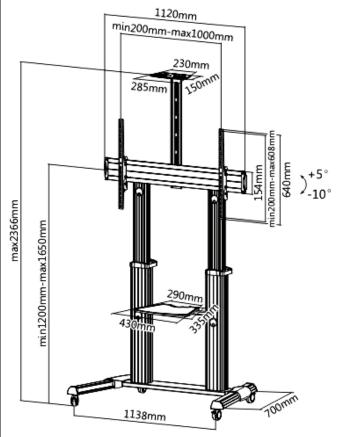
MONITOR MOUNT



TROLLEY WITH SHELF SPTE-SR170XXL

This ultra-large display TV cart with stylish, technical and functional design to provide solid presentation solution for most 60"-100" LED, LCD flat panel TVs up to 100kg/220lbs. Its flat panel TV brackets vertically allow effortless height adjustment of max. +5°~-10° freely tilting allows easy angle adjustment and reduces glare from lights or windows to obtain the optimal viewing comfort. Solid base provides additional security by removing the possibility of tripped over and ensures reliable performance for years of use. Internal cable management hides wires from view to keep a clutter-free appearance. Ideal for conferencing,

1
TV Cart
Premium
Steel, Plastic, Aluminum
Bracket Arm THK=2mm cold-rolled sheet (Bracket Arm THK=0.079" cold-rolled sheet)
Sand-blasted Aluminum Anodic Oxidation,Powder Coating
Matte Black,Fine Texture Grey
1245x755x1916~2366mm (49"x29.7"x75.4"~93.1")
Main Pole: 850mm,Extension Pole: 785mm (Main Pole: 33.5",Extension Pole: 30.9")
60"-100"
800x600,600x400,1000x600,400x400 ,200x200,400x200,800x400,300x300
100kg (220lbs)
3 times approved
1
+5°~-10°
Yes
5kg (11lbs)
Yes
5kg (11lbs)
Yes
Caster
Yes
Compartment Polybag





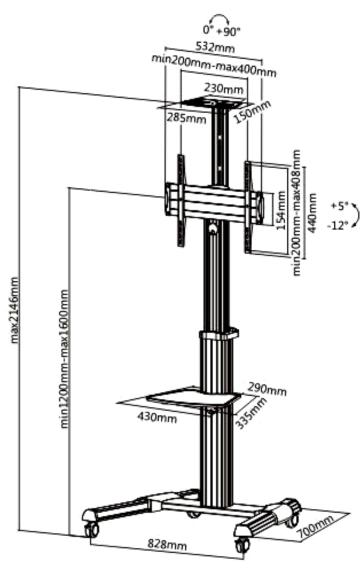
MONITOR MOUNT



TROLLEY WITH SHELF SPTE-SR170LX2

The trolley SPTE-SR170LX2, is compatible with most monitors from 37" to 70". Made of aluminum, it allows both height adjustment with tilting the monitor safely. The maximum permissible weight is 50 kg and the vertical viewing angle is between +5°/-12°. It also has the possibility of hiding the cables through the inner of the pole. Capacity of installation of the monitor in horizontal or vertical, providing an enormous versatility.

	1
Product Category:	TV Cart
Rank:	Premium
Material:	Steel,Plastic,Aluminum
	Bracket Arm THK=2mm cold-rolled
Metal Sheet Thickness:	sheet (Bracket Arm THK=0.079" cold-
	rolled sheet)
Surface Finish:	Sand-blasted Aluminum Anodic Oxi-
Surface Fillish.	dation,Powder Coating
Color:	Matte Black,Fine Texture Grey
Dimensions:	828x700x1746~2146mm
Diffictions.	(32.6"x27.6"x68.7"~84.5")
	140x95x1.8x850mm,110x61x1.8x785
Column Size(Main Column/	mm
Extension Column):	(5.5"x3.7"x0.071"x33.5",4.3"x2.4"x0.
	071"x30.9")
Fit Screen Size:	32"-70"
VESA Compatible:	600x400,400x400,200x200,
T1/14/ : 1 . 0	400x200,300x300
TV Weight Capacity:	50kg (110lbs)
Strength Tested:	4 times approved
creen Qty:	1
Tilt Range:	+5°~-12°
Screen Rotation:	0°~+90°
TV Height Adjustable:	Yes
Shelf Weight Capacity:	5kg (11lbs)
Shelf Height Adjustable:	Yes
Camera Rack Weight Capaci-	
ty:	5kg (11lbs)
Cable Management:	Yes
Base Type:	Caster
10 Degree Slope Testing:	Yes
Accessory Kit Package:	Compartment Polybag







MONITOR MOUNT



TROLLEY WITH SHELF <u>SPTE-SR170BC</u>

The trolley SPTE-SR170BC, is compatible with main monitors from 37" to 70". Made of black steel, it allows both height adjustment with tilting the monitor safely. The maximum permissible weight is 50 kg and the vertical viewing angle is between +/- 10 °. It also has the possibility of hiding the cables through the inside of the tubes. Capacity of installation of the monitor in horizontal or vertical, providing an enormous versatility.

GENERAL SPECIFICATIONS

GENERAL SPECIFICATIONS	
Construction material	Steel and Plastic
Paint Finish	Powder Coating
Color	Color Matt black RAL 9005
FEATURES	
Vesa	200x200; 400x200; 300x300;
Max Weight.	50 Kg
Tilt	+10° / -10°
Rotation	0° - + 90°
Adjustable TV Height	Yes
	Included, Adjustable height, Max.
DVD support	Loading Weight 5 Kg
Camera support	Included
Wheels	X4 Included
DIMENSIONS	
Lower Column	Ø60x110x2mm (thick) x 990 mm
Superior Column	Ø50x100x2mm (thick) x 735 mm
Total Dimensions	910x683x2180 mm
Weight	20 Kg



